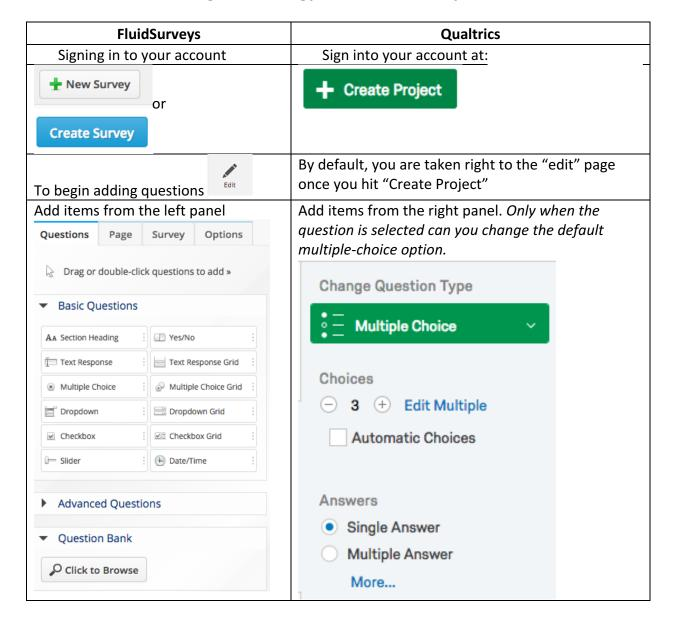
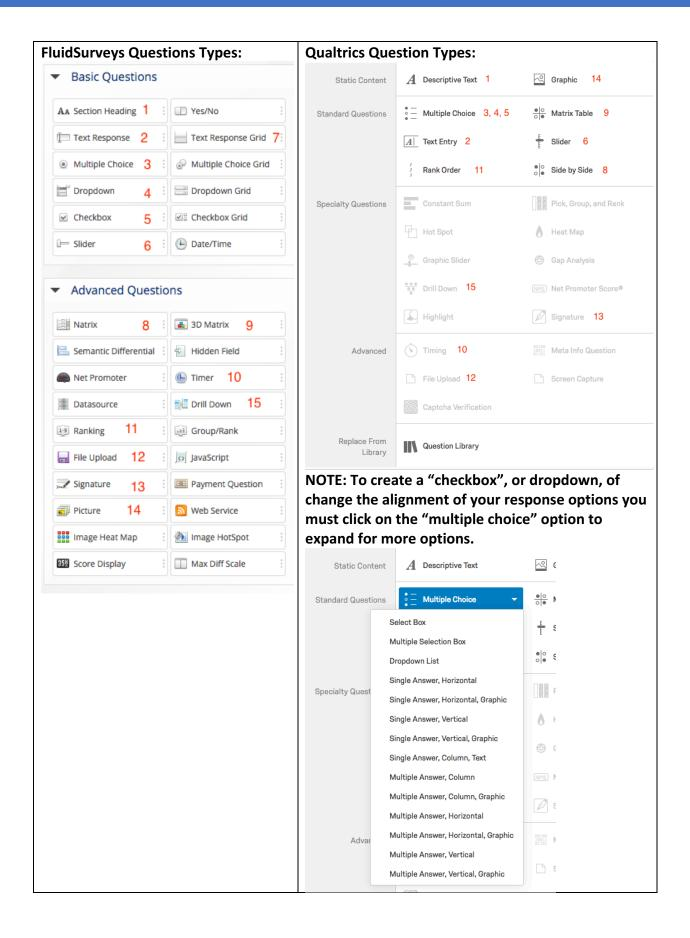
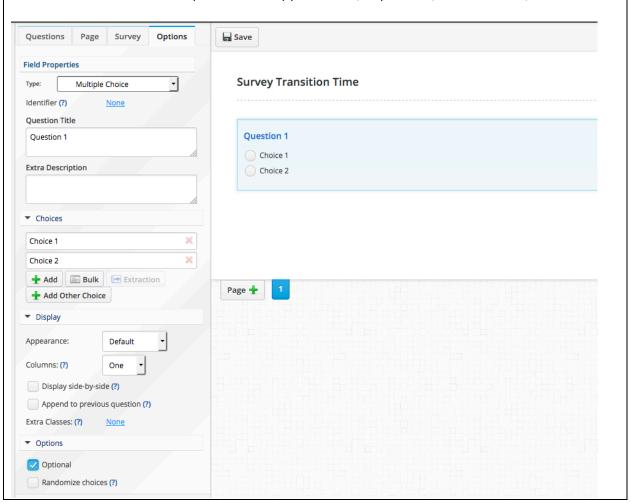
Transitioning Terminology: From FluidSurveys to Qualtrics





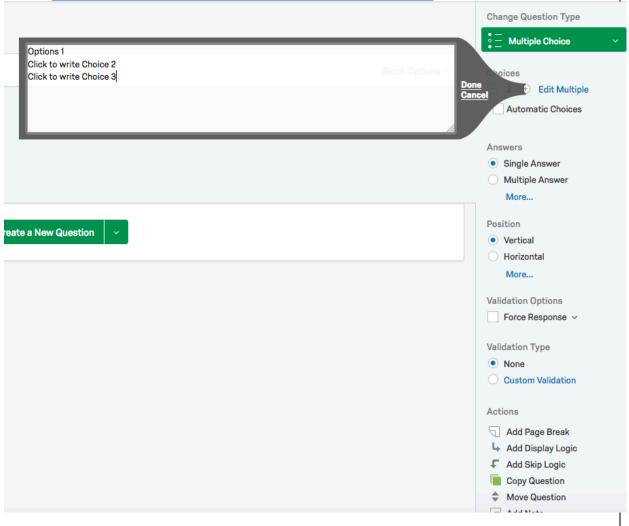
Editing your item/question in FluidSurveys:

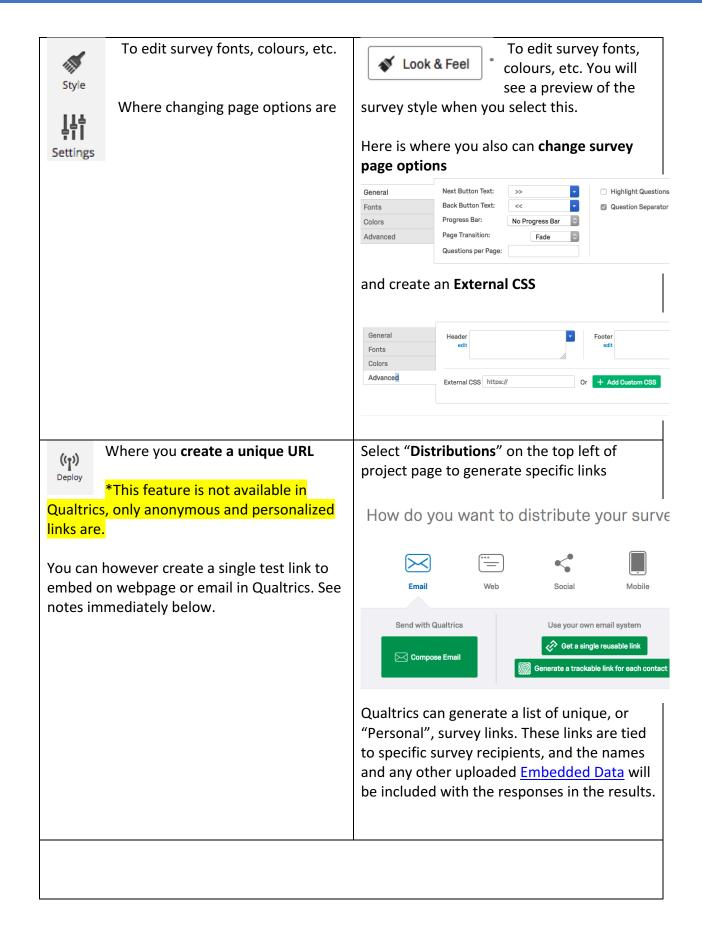
- 1. Enter information in designated fields on the left
- 2. Add choices → using BULK allows for entering multiple items at once
- 3. Selected advanced options like: "appearance", "optional", "Randomize", etc.



Editing your item/question in Qualtircs:

- 1. Enter information in designated fields on the RIGHT
- 2. Add choices → using EDIT MULTIPLE allows for entering multiple items at once
- 3. Selected desired advanced options: "Choices", "Answers", "Position", "Actions" etc.
- 4. For more information on Specialty questions and Advanced options go to: https://www.qualtrics.com/support/survey-platform/survey-module/editing-questions/question-types-guide/question-types-overview/





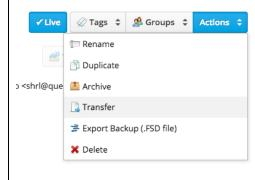
In Qualtrics you can create a **Link Text** for anonymous reusable links. This will provide an HTML code below for the text of your choice as you type it into the **Link Text** box.

Survey Actions Distribution	ns Data & Analysis Re	ports
Pause Response Collection		
Distribution Summary		
Anonymous Link		Anonymous Survey Link
Emails		A reusable link that can be pasted into emails or onto a website, and is unable to track identifying information of respondents.
Personal Links		
Social Media		Link Text
Offline App		testing
QR Code		
Purchase Respondents		testing
Where options for the survey settings edits are		Contains: - Survey Experience (page options) - Survey Protections - Survey Termination - Inactive Surveys - Partial Completion
File Upload = a question type that allows		File Upload is and add-on feature and is
respondents to upload a file to your survey, i.e., "Please upload your resume".		Enabled/Disabled?
Picture/Video Based Questions		Insert Media: Qualtrics accepts most image file types, though they recommend saving your image as a PNG rather than a JPG. As well you can upload mp4 video files to your personal library for use in surveys. Qualtrics has a limit of 16 MB for files. They

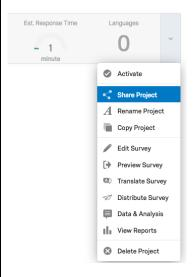
recommend using YouTube embed URLs instead.

In FluidSurveys you could **collaborate (share)** with users on any survey saved within a Group.

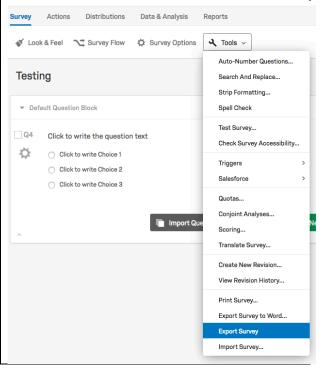
You can also **Transfer Survey** To another user via email.



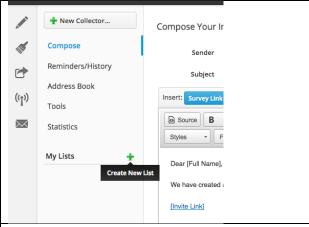
Sharing a Project in Qualtrics can be done from the main dashboard page of a projects folder. This allows you to invite collaborators without the need for a Group.



To **Transfer** a Qualtrics Survey to another user you must <u>Export</u> your survey in .QSF format. You can then email the file to the person you wish to transfer it to.

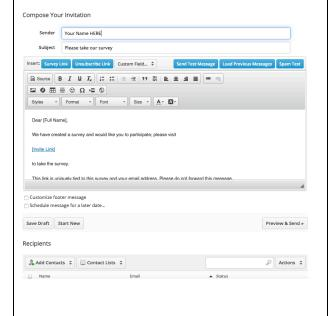


NOTE: Only Admins can transfer ownership of projects between users. **Branching and Logic** Using Logic in Qualtircs includes: Under Page tab of a survey use the "Advanced Branching Wizard" Branch Logic for showing a block of questions conditionally. Display Logic for showing a single ◀ Survey Transition Time Tools **▼** question conditionally. Survey Options Questions Page **Email Triggers for conditionally** sending an email upon survey Page Options completion. Randomize questions on this page (?) **Contact List Triggers for conditionally** Next Page: (?) adding a respondent to a contact list ((1)) Page Label: (?) upon survey completion. Advanced Branching Wizard Quotas for determining which \searrow ▶ Timing respondents should count toward a response limit you set. Button Text Custom Validation for requiring Advanced Quotas respondents to meet certain answer **Edit Advanced Quotas** requirements before proceeding in a survey. See this video for further explanation and training. Click on the **Invites** icon from the survey **Contact List** dashboard to access: Click on "Contacts" on the top right of your main page to create your lists. \searrow Invites **Address Book** Add Contacts -+ Create Sample + Create Contact List Manage email lists Send **Email** invites to Surveys Create Contact List

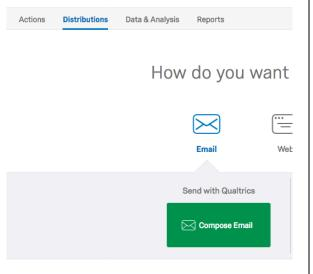


- You can organize specific folders for different email lists.
- You can import or export email lists (CVS only)
- You can Share lists in Groups (only if user if in a Group)

Email Survey in FluidSurveys is also under the Invites section.



To email a survey link to a contact list click on **Distributions** within your **Project** page Testing ~



Select **Compose Email** to access survey email system.

